

Cavy Project



Monthly Lesson Plan



March 2022

Upcoming Deadlines

- ✓ June 1st: Project animals ID'd in 4HOnline
- **Announcement** Adams County Fair will have a one day live 4-H Cavy show this year. Cavies will arrive, show and be released on Friday Aug. 5th.



Project Progress

<u>Suggest the following as things your members should work on or accomplish with their project this month. Follow up to see which they achieved:</u>



- 1. <u>E Record Books:</u> Download the 2022 Companion Animal Record book for your age and complete the front page and Goals page
- 2. <u>Hands On:</u> Purchase a carpet tile to set your cavy on when practicing showing and handling. They can be found at carpet stores or sometimes the dollar store.
- 3. Knowledge: Learn what breed and variety their Cavy is with help of Cavy leader or the 4-H Cavy Resource Handbook.
- 4. Other: Review project requirements listed on the Project Tipsheets
- 5. Other: Update your calendar with 2022 Animal Project Dates



opportunities

See 4-H Calendars for full details & more recently added events

- March 17 Virtual Record Book Workshop
- Watch Fourcast and calendar for upcoming opportunities.









March 2022

Attached Activities

<u>Use these suggested activities at club project meetings to increase member knowledge</u> and keep members engaged in their project.

Group: Fly Swatter Game - Cavy Breed Version

• This game is a fun way to help members commit information to memory such as the different rabbit breeds and their primary uses.

Individual: 4-H Cavy Activity Page

• This activity page can be completed by cavy members at home and will help to review/learn information and begin to plan for your upcoming 4-H year.





Timely Tips to Share

Suinea pigs should be ted free

To pellet

Share

Sh





- The following & more can be found on the ADCO 4-H Cavy Project Webpage: https://adams.extension.colostate.edu/4-h-youth/4-h-cavy-project/
 - 2022 Animal Project Save the Dates
 - Cavy Resource Handbook (Ohio State)
 - E Record Books
 - Fourcast Newsletter Signup
 - Project Tipsheets



4-H Agent - Kenzie Kimmel 303-637-8109 / kkimmel@adcogov.org 4-H Cavy Superintendents - Jon & Sarah Barba accavyclub@gmail.com



Activity: Fly Swatter Knowledge Game

Cavy Breeds Version

Lesson:

First, use the Cavy Resource Handbook or Standard of Perfection to discuss and view the different breeds with your members. Help your members determine which breed they own. The leader will then paste printed images and words to a wall and have members form two teams that line up single file facing the wall with images.

Hand the first member in each line a fly swatter. The members at the front of the line will race to the wall to swat their answer to the question the leader reads. The first member to swat the correct answer receives a point for their team and the fly swatter moves to the next team members in line. Leaders can require members to wait to race until saying "Go!" at the end of the question before racing to the wall to swat.

Supplies:

- 1. 2 Fly Swatters
- 2. Tape
- 3. Printed images of breeds and/or words related to breeds (attached)
- 4. List of questions (attached or make your own)

List of Questions: Breeds



2. Slap the image of the Abyssinian Satin breed.









6. Slap the image of the Peruvian breed.





a.8. Slap the image of the Silkie breed.



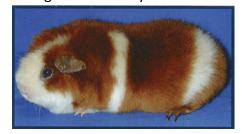
9. Slap the image of the Silkie Satin breed.



10. Slap the image of the Teddy breed.



11. Slap the image of the Teddy Satin breed.



12. Slap the image of the Texel breed.



13. Slap the image of the White Crested breed.



- 14. Which breed has a harsh wiry coat that spreads out from a tiny center forming rosettes?
 - a. Abyssinian
- 15. Which breed has sheen coat that accents the pattern of rosettes and ridges?
 - a. Abyssinian Satin
- 16. Which breed has a short coat and roman nose?
 - a. American
- 17. Which breed has a short silk soft coat that lies flat?
 - a. American Satin
- 18. Which breed has a long coat that does not come in satin variation?
 - a. Coronet
- 19. Which breed has a long coat that grows from a part down the cavy's back and is called the "queen of the cavy world"?
 - a. Peruvian
- 20. Which breed has a long lustrous sheen coat that grows from a part down the cavy's back?
 - a. Peruvian Satin
- 21. Which long haired breed has a broad head and short roman nose?
 - a. Silkie
- 22. Which breed has an extremely dense and kinky coat that is ¾ inch in length?
 - a. Teddv
- 23. Which long haired breed has a coat with corkscrews or curls?
 - a. Texel
- 24. Which short haired breed has a white rosette centered of the forehead?
 - a. White Crested

Abyssinian

Abyssinian Satin

American

American Satin

Coronet

Peruvian

Peruvian Satin

Silkie

Silkie Satin

Teddy

Teddy Satin


Texel

White Crested





























Adapted from Ohio State University Extension's Cavy Resource Handbook: A 4-H Guide to Guinea Pigs 4-H215R and University of Tennessee Extension's 4-H Animal Science Activity Pages

Your 4-H Animal Science - Cavy Project

When you have a cavy, you have to make many decisions. This 4-H project can help you make good decisions for your cavy. Some of the skills you can learn in this project are listed below. Check your favorites. Then work with your 4-H leaders and parents to make a 4-H project plan of what you want to learn this year.



Learn about different breeds of cavies.	
Learn about the body parts of your cavy.	
□ Learn about your cavy's nutritional and care needs□ Learn how to show your cavy to a judge.□ Other	My Cavy Project My cavy's name My cavy's breed is My cavy's group is

Cavy Breeds & Groups- Oh My!

According to the American Rabbit Breeders Association, there are 13 recognized breeds of cavies. All breeds have the same four groups -Self, Agouti, Solid and Marked which describe the color pattern of the cavy. Each group is then broken up into varieties which describe the color of the cavy. Find the different breed and group labels within the word search then research what breed and group your cavy belongs to.

WORD BANK BREEDS:

Solid Marked

Abyssinian Abyssinian Satin American American Satin Coronet Peruvian Peruvian Satin Silkie Silkie Satin Teddy **Teddy Satin** Texel White Crested **WORD BANK** G O **GROUPS:** 0 I 0 T G S B Self GZSJSNHDLASE Agouti

Learning Experiences

Below is a list of activities you can do this year in the cavy project. Check the ones you plan to do. After you complete them, check the "I did it!" box.

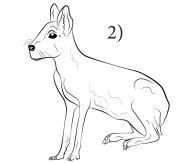
I plan to	Activity	I did it!
	Select a cavy for my project animal	
	Create a budget for caring for my cavy	
	Give a speech or demonstration related to my cavy project	
	Exhibit my cavy at Fair	
	Participate in cavy showmanship	
	Learn the breed standards of my cavy	
	Learn the cavy group characteristics (colors)	
	Create a nutrition plan for my cavy's diet	
	Other	

4-H Cavy Activity Page

A Family Reunion

The domestic cavy is a small rodent more closely related to procupines and chinchillas than to mice and rats. It is believed that domestication of the cavy occurred between 5,000-7,000 years ago in the Andes regions of Peru and Bolivia. A cavy's extended family includes wild cavies, capybaras, and patagonian maras. Match the numbered cavy relative below to the accurate description. Then write whether each is domestic, or wild.

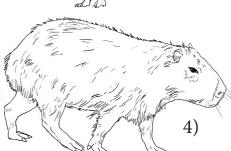
1)



_____ Cavy (guinea pig)

- wild or domestic? _____
- weight 1-3 lb
- special qualities: have 14 toes, are born with fur and open eyes, 13 recognized breeds





__ Cavy (guinea pig)

- wild or domestic?
- weight 1-3 lb
- special qualities: typically brown in color but red and black variations occur, construct tunnels through ground vegitation

Patagonian Mara

- wild or domestic? __
- weight 17-35 lbs
- special qualities: their movement incluedes walk, hop, gallop or stot

_____ Capybara

wild or domestic? ____

- weight 60-174 lbs
- special qualities: largest rodent in the world, found on Central & South American river banks



Anatomy

3)

Use the anatomy word bank below to label the parts of the the American Cavy. Once you have it down on paper, practice your knowledge on a live animal!

Back Hindquarters

Chest Loin
crown Mouth
Ear Nose
Eye Rump
Face Shoulder
Front feet Side of body
Hind feet

